# American River Flood Control District Staff Report

# **Investment Transactions Summary; April 2018**

# LAIF:

• On April 13, 2018 an interest payment was deposited in the amount of \$1,641.20.

# City Pool A

- Accrued Interest Receivable for the month of April was \$11,911.28.
- As of April 30, 2018, the balance of Interest Receivable in this account was \$103,164.27.

Interest Receivable is accrued and transferred to the Cash Balance at the discretion of the City.

# **River City Bank:**

- Total amount of Accounts Payable cleared during the month of April was \$130,514.60.
- On April 13, 2018 a miscellaneous deposit was made in the amount of \$23,093.22
- On April 30, 2018 a monthly interest payment was deposited in the amount of \$62.32.

#### **Balance and Transactions**

Account		LAIF	City Pool A	<b>River City Bank</b>
Beginning Balance	4/1/18	\$441,189.24	\$7,267,268.07	\$972,112.73
Transactions				
River City Bank Deposit	4/13/18			23,093.22
LAIF Interest	4/13/18	1,641.20		
City Pool A Interest	4/30/18		11,911.28	
River City Bank Interest	4/30/18			62.32
Accounts Payable (cleared)				(130,514.60)
Ending Balance:	4/30/18	\$442,830.44	\$7,267,268.07	\$864,753.67

\*\*City Pool A Interest is accrued and deposited in the account at the discretion of the City.

### Interest

Date:	May 2017	June 2017	July 2017	Aug 2017
LAIF	0.88	0.98	1.05	1.08
City Pool A	1.42	1.55	1.50	1.61
River City Bank	0.25	0.20	0.08	0.08
Date:	Sep 2017	Oct 2017	Nov 2017	Dec 2017
LAIF	1.11	1.14	1.17	1.24
City Pool A	1.70	1.66	1.46	1.71
River City Bank	0.08	0.08	0.08	0.08
Date:	Jan 2018	Feb 2018	Mar 2018	Apr 2018
LAIF	1.35	1.41	1.52	1.66
City Pool A	1.65	2.01	1.71	1.97
River City Bank	0.08	0.08	0.08	0.08

# American River Flood Control District

#### AMERICAN RIVER FLOOD CONTROL DISTRICT

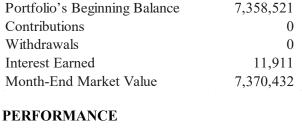
#### **MONTHLY REVIEW – APRIL 2018**

#### STRATEGY

The ARFCD funds are invested in the City of Sacramento's Pool A investment fund. The Fund is invested pursuant to the objectives and requirements set forth in the City's investment policy. The three objectives of the investment policy, in order of priority, are (1) the preservation of capital by the investment in safe instruments, (2) the liquidity needs of the City and pool participants so such parties will have access to cash when they need it, and (3) the maximizing of current income while remaining consistent with the other more important objectives. The City's investment policy incorporates applicable provisions of state law including, among other things, the prudent person standard and California Code Section 53601 pertaining to eligible investments.

#### **PORTFOLIO STATISTICS**

POOL	A BY	ASSET	CLASS
------	------	-------	-------



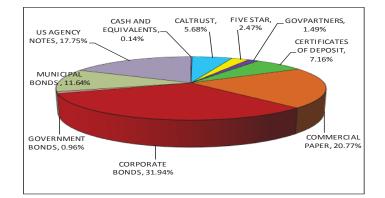
Earned Interest Yield for the Month	1.97%
Laif Rate of Return (book value)	1.66%
90 Day T-Bill	1.73%

1.68%

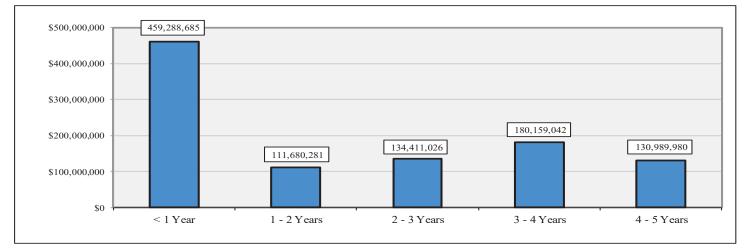
#### POOL A MATURITY SCHEDULE

Federal Funds

Maturity	Market Value	%
< 1 Year	459,288,685	45.18%
1 - 2 Years	111,680,281	10.99%
2 - 3 Years	134,411,026	13.22%
3 - 4 Years	180,159,042	17.72%
4 - 5 Years	130,989,980	12.89%
Total	1,016,529,014	100.00%



Investment Description	Portfolio at Cost	Yield at Month End
CASH AND EQUIVALENTS	0.14%	1.12%
CALTRUST	5.68%	1.71%
FIVE STAR	2.47%	1.66%
GOVPARTNERS	1.49%	1.74%
CERTIFICATES OF DEPOSIT	7.16%	1.94%
COMMERCIAL PAPER	20.77%	1.92%
CORPORATE BONDS	31.94%	2.14%
GOVERNMENT BONDS	0.96%	1.90%
MUNICIPAL BONDS	11.64%	1.98%
US AGENCY NOTES	17.75%	1.76%



#### City of Sacramento CASH LEDGER American River Flood Control District From 04-01-18 To 04-30-18

#### **All Cash Accounts**

Date Date Code Quantity Security Amount Cash	Dululiee
Pool A Interest Receivable	
04-01-18 Beginning Balance	91,252.99
04-30-18 04-30-18 in Pool A Cash 11,911.28 10	03,164.27
Apr 2018 estimated Pool A interest	
11,911.28	
04-30-18 Ending Balance 10	03,164.27
Pool A Cash	
04-01-18 Beginning Balance 7,2	67,268.07
04-30-18 Ending Balance 7,20	67,268.07

www.treasurer.ca.gov/pmia-

laif/laif.asp May 02, 2018

#### Local Agency Investment Fund P.O. Box 942809 Sacramento, CA 94209-0001 (916) 653-3001

AMERICAN RIVER FLOOD CONTROL DISTRICT

DISTRICT ENGINEER/MANAGER 165 COMMERCE CIRCLE, SUITE D SACRAMENTO, CA 95815

PMIA Average Monthly Yields

Account Number:

90-34-002

#### <u>Tran Type Definitions</u>

April 2018 Statement

Effective Date	Transaction Date	-	Confirm Number	А	uthorized Caller	Amount	
4/13/2018	4/12/2018	QRD	1566782	SYSTE	М	1,641.20	
Account S	<u>ummary</u>						
Total Depo	sit:		1,	641.20	Beginning Balance:		441,189.24
Total Witho	drawal:			0.00	Ending Balance:		442,830.44



Return Service Requested

Item 2b



Last statement: March 31, 2018 This statement: April 30, 2018 Total days in statement period: 30

Page 1 0811100952 ( 0)

Direct inquiries to: 916-567-2836

AMERICAN RIVER FLOOD CONTROL DISTRICT C/O ROBERT MERRITT, CPA 4000 MAGNOLIA HILLS DR EL DORADO HILLS CA 95762-6561

# **Public Fund Interest Checking**

Account number	0811100952	Beginning balance	\$972,112.73
Low balance	\$864,691.35	Total additions	63.32
Average balance	\$947,730.41	Total subtractions	107,422.38
Avg collected balance	\$947,730	Ending balance	\$864,753.67

#### DEBITS

Date	Description	Subtractions
04-02	'Automatic Transfer	1.12
	TRANSFER TO DEPOSIT SYSTEM ACCOUNT	
	XXXXXX0736	
04-04	' Automatic Transfer	217.00
	TRANSFER TO DEPOSIT SYSTEM ACCOUNT	
	XXXXXX0736	
04-05	' Automatic Transfer	3,226.37
	TRANSFER TO DEPOSIT SYSTEM ACCOUNT	
	XXXXXX0736	
04-11	' Automatic Transfer	192.54
	TRANSFER TO DEPOSIT SYSTEM ACCOUNT	
	XXXXXX0736	
04-13	' Automatic Transfer	3,093.55
	TRANSFER TO DEPOSIT SYSTEM ACCOUNT	
	XXXXXX0736	
04-17	' Automatic Transfer	5,730.08
	TRANSFER TO DEPOSIT SYSTEM ACCOUNT	
	XXXXXX0736	
04-18	' Automatic Transfer	152.95
	TRANSFER TO DEPOSIT SYSTEM ACCOUNT	
	XXXXXX0736	

AMERICAN RIVER FLOOD CONTROL DISTRICT April 30, 2018	Page 2 0811100952
Date Description	Subtractions
04-19 Automatic Transfer	428.91
TRANSFER TO DEPOSIT SYSTEM ACCOUNT	
XXXXXX0736	
04-20 'Automatic Transfer	61.64
TRANSFER TO DEPOSIT SYSTEM ACCOUNT	
XXXXXX0736	
04-23 'Automatic Transfer	5,499.82
TRANSFER TO DEPOSIT SYSTEM ACCOUNT	
XXXXXX0736	
04-24 'Automatic Transfer	53,722.60
TRANSFER TO DEPOSIT SYSTEM ACCOUNT	
XXXXXX0736	
04-25 'Automatic Transfer	5,311.28
TRANSFER TO DEPOSIT SYSTEM ACCOUNT	
XXXXXX0736	
04-26 'Automatic Transfer	2,447.97
TRANSFER TO DEPOSIT SYSTEM ACCOUNT	
XXXXXX0736	
04-27 'Automatic Transfer	883.53
TRANSFER TO DEPOSIT SYSTEM ACCOUNT	
XXXXXX0736	
04-30 'Automatic Transfer	26,453.02
TRANSFER TO DEPOSIT SYSTEM ACCOUNT	
XXXXXX0736	

#### CREDITS

Date	Description	Additions
04-03	' Credit Memo	1.00
	REVERSE MAINTNCE FEE 3/31/18	
04-30	' Interest Credit	62.32

#### DAILY BALANCES

Date	Amount	Date	Amount	Date	Amount
03-31	972,112.73	04-13	965,383.15	04-24	899,787.15
04-02	972,111.61	04-17	959,653.07	04-25	894,475.87
04-03	972,112.61	04-18	959,500.12	04-26	892,027.90
04-04	971,895.61	04-19	959,071.21	04-27	891,144.37
04-05	968,669.24	04-20	959,009.57	04-30	864,753.67
04-11	968,476.70	04-23	953,509.75		

#### INTEREST INFORMATION

Annual percentage yield earned	0.08%
Interest-bearing days	30
Average balance for APY	\$947,730.41
Interest earned	\$62.32

# AMERICAN RIVER FLOOD CONTROL DISTRICT April 30, 2018

Page 3 0811100952

#### OVERDRAFT/RETURN ITEM FEES

	Total for this period	Total year-to-date
Total Overdraft Fees	\$0.00	\$0.00
Total Returned Item Fees	\$0.00	\$0.00



Return Service Requested

Item 2b



Last statement: March 31, 2018 This statement: April 30, 2018 Total days in statement period: 30

Page 1 0811090736 (50)

Direct inquiries to: 916-567-2836

#### AMERICAN RIVER FLOOD CONTROL DISTRICT C/O ROBERT MERRITT, CPA 4000 MAGNOLIA HILLS DR EL DORADO HILLS CA 95762-6561

### **Public Fund Interest Checking**

Account number Enclosures Low balance Average balance	50 \$0.00	Beginning balance Total additions Total subtractions Ending balance	\$-1.12 130,515.60 130,515.60 \$-1.12
9		Ending balance	\$-1.12
Average balance Avg collected balance	\$-0.04 \$-2,309	Ending balance	\$-1.1

#### CHECKS

Number	Date	Amount	Number	Date	Amount
6316	04-04	92.00	6372	04-25	20.19
6349 *	04-04	125.00	6374 *	04-24	2,475.19
6350	04-11	192.54	6375	04-25	13.58
6351	04-25	179.21	6376	04-24	2,010.79
6352	04-24	26,639.81	6377	04-25	147.08
6353	04-24	11,688.68	6378	04-25	121.96
6354	04-26	48.97	6380 *	04-24	441.62
6355	04-26	164.43	6381	04-24	1,082.81
6356	04-23	150.00	6382	04-26	533.69
6357	04-25	385.29	6383	04-26	159.90
6358	04-24	712.76	6384	04-23	1,650.00
6359	04-23	1,813.40	6385	04-26	513.78
6360	04-25	208.93	6386	04-24	98.71
6362 *	04-24	350.00	6387	04-26	23.82
6363	04-24	196.00	6388	04-24	637.50
6365 *	04-24	92.92	6390 *	04-27	700.72
6366	04-26	92.00	6391	04-30	48.49
6367	04-24	458.11	6392	04-25	1,097.76
6368	04-23	70.00	6393	04-25	621.71
6369	04-24	943.00	6394	04-24	200.00
6370	04-26	514.18	6395	04-23	1,816.42
6371	04-27	182.81	6396	04-24	1,785.79

# AMERICAN RIVER FLOOD CONTROL DISTRICT April 30, 2018

#### Page 2 0811090736

Number	Date	Amount	Number	Date	Amount
6397	04-24	3,206.11	6400	04-24	493.06
6398	04-26	397.20	6401	04-24	209.74
6399	04-25	2,515.57	* Skip in check	sequence	

#### DEBITS

Date	Description	Subtractions
04-05	' ACH Withdrawal	3,226.37
	CALPERS 1900 100000015249446	
04-13	' ACH Withdrawal	26,186.77
	INTUIT PAYROLL S QUICKBOOKS 180413	
	946000047	
04-17	' ACH Withdrawal	890.20
	CALPERS 3100 100000015225270	
04-17	' ACH Withdrawal	2,253.21
	CALPERS 1900 100000015267987	
04-17	' ACH Withdrawal	2,586.67
	CALPERS 3100 100000015225232	
04-18	' ACH Withdrawal	152.95
	HEALTHEQUITY INC HealthEqui 180418	
04-19	' ACH Withdrawal	428.91
	INTUIT PAYROLL S QUICKBOOKS 180419	
	946000047	
04-20	' ACH Withdrawal	61.64
	CALPERS 3100 100000015225290	
04-30	' ACH Withdrawal	26,404.53
	INTUIT PAYROLL S QUICKBOOKS 180430	
	946000047	
04-30	Service Charge	1.12
	ADDITIONAL DEBITS	

#### CREDITS

Date	Description	Additions
04-02	' Automatic Transfer	1.12
	TRANSFER FROM DEPOSIT SYSTEM ACCOUNT	
	XXXXXX0952	
04-04	' Automatic Transfer	217.00
	TRANSFER FROM DEPOSIT SYSTEM ACCOUNT	
	XXXXXX0952	
04-05	' Automatic Transfer	3,226.37
	TRANSFER FROM DEPOSIT SYSTEM ACCOUNT	
	XXXXXX0952	
04-11	' Automatic Transfer	192.54
	TRANSFER FROM DEPOSIT SYSTEM ACCOUNT	
	XXXXXX0952	

AMERI April 30	CAN RIVER FLOOD CONTROL DISTRICT 0, 2018	Page 3 0811090736
Date	Description	Additions
04-13	'Automatic Transfer	3,093.55
	TRANSFER FROM DEPOSIT SYSTEM ACCOUNT	
04 42	XXXXXX0952	22,002,22
04-13 04-17	Deposit ' Automatic Transfer	<u>23,093.22</u> 5,730.08
04-17	TRANSFER FROM DEPOSIT SYSTEM ACCOUNT	5,750.06
	XXXXXX0952	
04-18	' Automatic Transfer	152.95
	TRANSFER FROM DEPOSIT SYSTEM ACCOUNT	
	XXXXXX0952	100.01
04-19	'Automatic Transfer	428.91
	TRANSFER FROM DEPOSIT SYSTEM ACCOUNT XXXXXX0952	
04-20	' Automatic Transfer	61 64
04 20	TRANSFER FROM DEPOSIT SYSTEM ACCOUNT	01.04
	XXXXXX0952	
04-23	'Automatic Transfer	5,499.82
	TRANSFER FROM DEPOSIT SYSTEM ACCOUNT	
	XXXXXX0952	
04-24	' Automatic Transfer	53,722.60
	TRANSFER FROM DEPOSIT SYSTEM ACCOUNT	
	XXXXXX0952	
04-25	' Automatic Transfer	5,311.28
	TRANSFER FROM DEPOSIT SYSTEM ACCOUNT	
	XXXXXX0952	
04-26	' Automatic Transfer	2,447.97
	TRANSFER FROM DEPOSIT SYSTEM ACCOUNT	
04.07	XXXXXX0952	
04-27	'Automatic Transfer	883.53
	TRANSFER FROM DEPOSIT SYSTEM ACCOUNT	
04.00	XXXXXX0952	00 452 02
04-30		26,453.02
	TRANSFER FROM DEPOSIT SYSTEM ACCOUNT	
	XXXXXX0952	

#### DAILY BALANCES

Amount	Date	Amount	Date	Amount
-1.12	04-17	0.00	04-25	0.00
0.00	04-18	0.00	04-26	0.00
0.00	04-19	0.00	04-27	0.00
0.00	04-20	0.00	04-30	-1.12
0.00	04-23	0.00		
0.00	04-24	0.00		
	-1.12 0.00 0.00 0.00 0.00	-1.12         04-17           0.00         04-18           0.00         04-19           0.00         04-20           0.00         04-23	-1.12         04-17         0.00           0.00         04-18         0.00           0.00         04-19         0.00           0.00         04-20         0.00           0.00         04-23         0.00	-1.12         04-17         0.00         04-25           0.00         04-18         0.00         04-26           0.00         04-19         0.00         04-27           0.00         04-20         0.00         04-30           0.00         04-23         0.00         04-30

AMERICAN RIVER FLOOD CONTROL DISTRICT	Page 4
April 30, 2018	0811090736
INTEREST INFORMATION Annual percentage yield earned Interest-bearing days Average balance for APY Interest earned	0.00% 30 \$0.00 \$0.00

#### OVERDRAFT/RETURN ITEM FEES

	Total for this period	Total year-to-date
Total Overdraft Fees	\$0.00	\$0.00
Total Returned Item Fees	\$0.00	\$0.00

#### CERTIFICATION

The American River Flood Control District's investment portfolio[**X**] is [<u>is</u> not] in compliance with the District's Financial Management Investments Plan.

The District's investment portfolio is not in compliance in the following respects:

A cash flow analysis confirms that the District [**X**\_is] [**\_\_\_**is not] expected to be able to meet its expenditure requirements for the next six months.

The District's cash is insufficient to meet obligations for the next six months as a result of the following:

 Attached hereto are the most recent statements of accounts of the following District accounts:

 LAIF Account, State Treasurer's Office
 Dated April 2018

 Investment Pool A Account, City of Sacramento
 Dated April 2018

 District Checking Account, River City Bank
 Dated April 2018

 District Repurchase Account, River City Bank
 Dated April 2018

Certified by:\_

\_\_\_\_\_ Date: \_\_\_\_\_

Cyril Shah, District Treasurer